ST. MATTHEWS GALLERIA RENOVATION

4101 OECHSLI AVE, ST. MATTHEWS LOUISVILLE, KY 40207

ARCHITECT



716 East Market Street | Louisville, Kentucky 40202 p: (502) 426-7452 | f: (502) 425-8381 email: info@dknarchitects.com

STRUCTURAL ENGINEER






MEP ENGINEER



CIVIL ENGINEER



GENERAL NOTES

- ALL DIMENSIONS GIVEN ARE FROM FACE OF STUD
 TO FACE OF STUD OR FROM CENTERLINE OF
 COLUMN, UNLESS NOTED OTHERWISE.
- 2 DO NOT SCALE DRAWINGS. IF DIMENSIONS ARE IN QUESTION THE CONTRACTOR IS RESPONSIBLE FOR OBTAINING CLARIFICATION FROM THE ARCHITECT BEFORE CONTINUING WITH THE WORK.
- IN THE EVENT OF ANY DISCREPANCIES FOUND IN THE DRAWINGS OR CONFLICTS BETWEEN THE ARCHITECTURAL DRAWINGS AND THOSE OF THE ENGINEERS, THE CONTRACTOR SHALL BE REQUIRED TO NOTIFY THE ARCHITECT BEFORE PROCEEDING WITH THE WORK.

 VERIFY LOCATION OF ALL EQUIPMENT AND VERIFY SIZES,

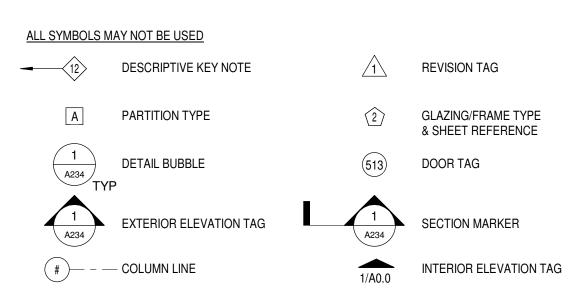
WALL OPENINGS, AND SUPPORT REQUIREMENTS WITH

MANUFACTURE. PROVIDE OPENINGS, BRACING AND


REINFORCEMENT AS REQUIRED BY MANUFACTURER.

5 — FOR ALL RATED WALLS, CONTRACTOR IS TO FILL ALL VOIDS OR PENETRATIONS TO ENSURE THAT THE SMOKE/FIRE INTEGRITY OF THE RATED WALLS IS MAINTAINED.

GRAPHIC SYMBOLS



VICINITY MAP



Sheet Number	Sheet Name			
00 GENERAL	T			
A0.0	COVER			
A0.1	ACCESSIBILITY STANDARDS			
01 STRUCTURAL				
S0.2	STRUCTURAL NOTES			
S0.3	STATEMENT OF SPECIAL INSPECTIONS			
S0.4	STATEMENT OF SPECIAL INSPECTIONS			
S0.5	TYPICAL DETAILS			
S1.1	FOUNDATION PLANS			
S2.1	FRAMING PLANS			
S3.1	FOUNDATION DETAILS			
S4.1	FRAMING DETAILS			
S4.2	FRAMING DETAILS			
S4.3	FRAMING DETAILS			
02 ARCHITECTURA	AL.			
A2.1	EXISTING BASEMENT & FIRST FLOOR RENOVATION FLOOR P			
A2.2	SECOND FLOOR & ROOF PLAN			
A3.0	OVERALL EXTERIOR ELEVATIONS			
A4.0	BUILDING SECTIONS			
A4.1	BUILDING SECTIONS			
A4.2	WALL SECTIONS			
A4.3	WALL SECTIONS			
A4.4	WALL SECTIONS			
A4.5	WALL SECTIONS			
A4.6	WALL SECTIONS			
A5.1	WINDOW & DOOR SCHEDULE			
A6.0	ENLARGED STAIR & ELEVATOR PLANS & SECTIONS			
A6.1	ENLARGED STAIR SECTIONS			
A6.2	ENLARGED STAIR SECTION			
A7.0	SECTION DETAILS			
A7.1	ENLARGED PLAN DETAILS			
A7.2	SECTION DETAILS			
A7.3	SECTION DETAILS			

DRAWING INDEX

APPLICABLE CODES AND REGULATIONS:

IILDING - KENTUCKY BUILDING CODE 2018

ECHANICAL - INTERNATIONAL MECHANICAL CODE 2015

UMBING - KENTUCKY STATE PLUMBING LAW (815 KAR CH. 20) 2017

ECTRICAL - NATIONAL ELECTRICAL CODE (NFPA 70) 2017

RE - INTERNATIONAL FIRE CODE 2015

IERGY - KENTUCKY ENERGY CONSERVATION CODE 2012

CCESSIBILITY - ANSI A117.1 & KENTUCKY BUILDING CODE, CH. 11 2009

ODE REVIEW:

	OCCUPANCY GROUP:	MIXED: A2 - ASSEMBLY (RESTAURANT), B - BUSINESS	M - MERCANTILE, AND	
	CONSTRUCTION TYPE:	TYPE VB (COMBUSTIBLE, UNPROTECTE	D)	
REQUIRED FIRE RESISTANCE RATINGS - TABLE 601				
	PRIMARY STRUCTURAL FR	RAME:	0-HOURS	
	BEARING WALLS AND PARTITIONS			
	EXTERIOR:		0-HOURS	
	INTERIOR:		0-HOURS	
	NON-BEARING WALLS AND	PARTITIONS:	0-HOURS	
	FLOOR CONSTRUCTION A	ND SECONDARY MEMBERS:	0-HOURS	
	ROOF CONSTRUCTION AN	ID SECONDARY MEMBERS:	0-HOURS	

FIRE PROTECTION: FULLY SPRINKLERED, PER NFPA 13

OCCUPANCY SEPARATION:

DEMISING WALLS AND HORIZONTAL SEPERATION BETWEEN TENANTS TO BE CONSTRUCTED AS ONE (1) HOUR RESISTANCE RATED FIRE BARRIERS PER TABLE 508.4

NO. OF STORIES PERMITTED: TWO STORIES PER TABLE 504.4
NO. OF STORIES IN DESIGN: TWO STORIES

BUILDING HEIGHT PERMITTED: 60 FT. PER TABLE 504.3
BUILDING HEIGHT IN DESIGN: 31 FT.

TABULAR BUILDING AREA:18,000 SQ. FT. PER TABLE 506.2 FOR A2 - ASSEMBLYFRONTAGE INCREASE: $0.34 \text{ PER SECTION } 506.3 - I_f = [F/P - 0.25] \text{ W/30}$ BUILDING AREA PERMITTED: $27,010 \text{ SQ. FT. PER SECTION } 506.2 - A_a = A_t + (NS \times I_f)$ WITH FRONTAGE INCREASE

BUILDING AREA IN DESIGN: 23,100 GROSS SQ. FT.

DONHOFF KARGL NALL **ARCHITECTS**716 East Market Street | Louisville, Kentucky 40202
p: (502) 426-7452 | f: (502) 425-8381
email: info@dknarchitects.com

IA RENOVATION
MATTHEWS

ST. MATTHEWS GALLE
4101 OECHSLI AVE, S

12.09.2021

LAJ

D: TEK

VISIONS:

Δ0-0

COVER