

Louisville Metro Council Budget Hearing June 6, 2017





FHC Mission

"To provide access to high quality primary and preventive care services without regard to the ability to pay."



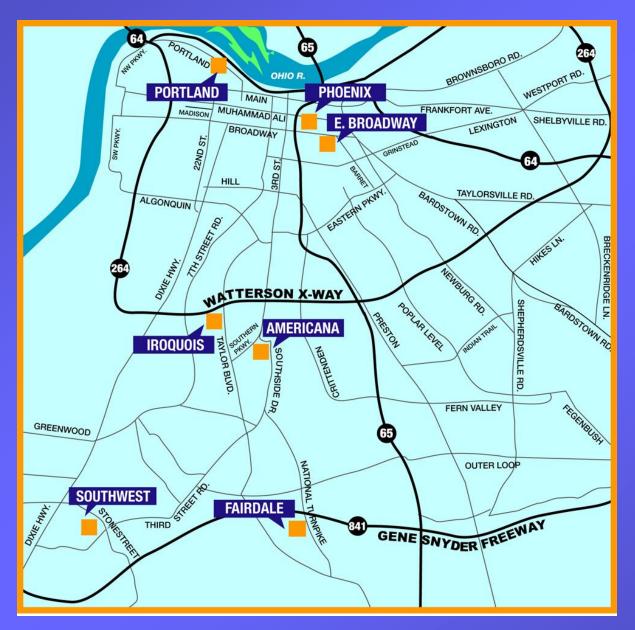
Patient Centered Medical Home



Comprehensive, Accessible, Coordinated, Affordable, Quality Care



7 Health Center Locations



- Portland
 - 2215 Portland Ave
- East Broadway
 - 834 East Broadway
- Iroquois
 - 4100 Taylor Blvd.
- Fairdale
 - 1000 Neighborhood Place
- Southwest
 - 9702 Stonestreet Road
- Phoenix
 - 712 E. Muhammad Ali Blvd.
- Americana
 - 4805 Southside Drive

The Services We Provide







- Primary Care
 - All Ages
- Preventive Care
 - Immunizations
 - Cancer Screening
- Prenatal Care
- Family Planning
- Diagnostic Lab and Radiology
- Pharmacy
- Dental
- Health Care for the Homeless

Additional Services



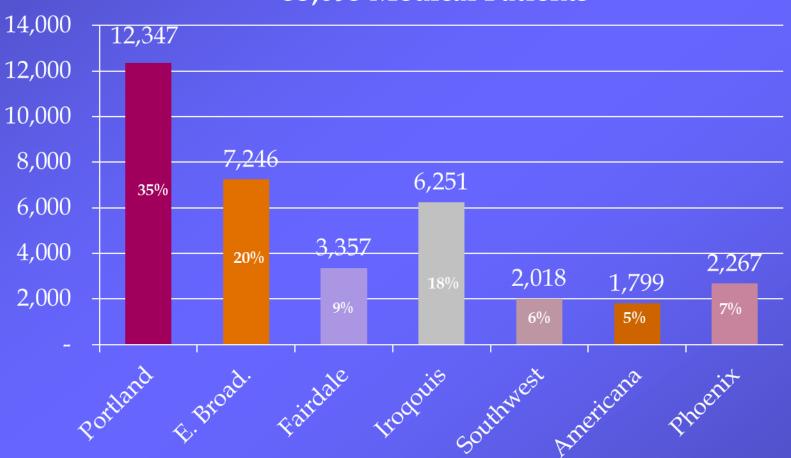




- Behavioral Health
- Case Management
- Substance Abuse Treatment
- Outreach & Enrollment
- Refugee Health Screening
- Language Access Services
 - Health Education
 Exercise, Cooking,
 Yoga, Smoking Cessation,
 Diabetes, Weight Loss,
 Chronic Disease Mgt.,
 Prepared Childbirth,
 Prenatal, Labor and Delivery

Medical Patients by Site - CY16





New / Expanded Services in FY 17

- Dental Services Expansion
 - East Broadway Opened March '15
 - 2 Dentists and 2 Hygienists
 - Seven Operatories
 - 3,500 Dental Patient Capacity
 - 500 visits each month since opening
 - \$350,000 Competitive Annual HRSA Grant
 - Medicaid Expansion funding

East Broadway Dental Office Opened March 2017









New / Expanded Services in FY 17

- Expanded Substance Abuse Services
 - Medication Assisted Treatment (MAT) for Heroin and Opioid Addictions
 - Vivitrol Monthly Injections
 - Weekly Therapy
 - 370 patients enrolled program
 - 3 Alcohol and Drug Counselors
 - \$325,000 Competitive Annual HRSA Grant
 - Medicaid Expansion Funding

Increased Patients and Visits 4 months (Jan-Apr)

	CY 2016	CY 2017	Increase	0/0
All Patients	19,376	22,227	2,851	+15%
All Visits	39,614	48,748	9,134	+23%

Patient Target for 2017 – 43,962

FY 18 FHC Budget Request

- Public Health and Wellness Budget
 - External Agency Contractual Services
 - Direct Appropriation to FHC, Inc.
- Mayor's Recommended Level
 - \$786,900
 - No change from Authorized FY 17 Level
 - Metro Appropriation equals 2% of FHC revenues

FHC Budget Request Summary

REVENUES	FY 2017 Estimated	FY 2018 Request
Louisville Metro	\$786,900	\$786,900
State of Kentucky	453,800	532,500
Federal Government	7,732,500	7,754,200
Fees for Services	29,034,100	28,131,800
Investment Income	840,400	269,700
Other Sources	411,100	3,652,100
TOTAL REVENUES	\$39,258,800	\$41,127,200
EXPENDITURES		
Personnel (Approx. 392 FTE)	\$26,637,900	\$27,337,200
Operating	11,520,700	12,090,000
Capital Outlay	1,100,000	1,700,000
TOTAL EXPENDITURES	\$39,258,800	\$41,127,200

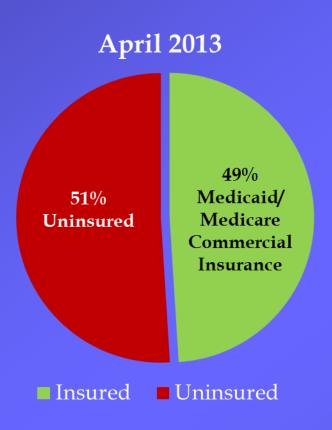
FY 18 Expense Highlights

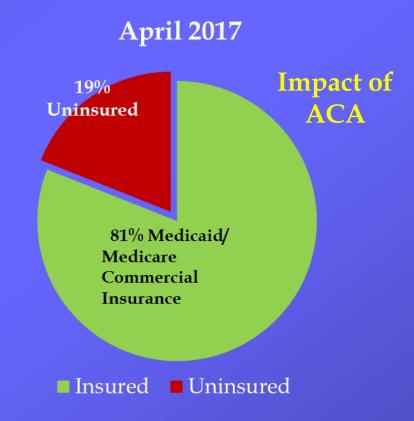
- Personnel Costs (76%)
 - 392+ FTE Employees
 - Louisville Civil Service/non-union
 - No COLA Proposed for FY 18
 - CERS Participating Agency
 - Fringe Benefits 42%
- Capital Improvements \$1,700,000
 - Phoenix Health Center Renovation Phase II
 - IS Upgrades and Enhancements
 - New West End Site (Awaits Federal Approval)

Metro Funding to FHC



FHC Uninsured Patients





2016 Jefferson Co. Uninsured Rate 5%

FHC Charity Care & Bad Debts

	FYE 11/30/15	FYE 11/30/16
Charity/Sliding Fee Discounts	\$3,616,998	\$3,697,608
Bad Debts	\$ 636,698	\$784,602
TOTAL	\$4,253,696	\$4,482,210

Sliding fee Scale based on Income and Family Size with Nominal Fee of \$20 for Medical and \$30 for Dental visit.

Affordable Care Act (ACA)

- Effective January 1, 2014
- Kentucky Medicaid Expansion
 - Uninsured and below 138% Poverty Level
 - •\$16,643 Individual
 - •\$33,948 Family of Four
 - Continuous Enrollment during year
 - 440,000 Kentuckians gained Medicaid under Expansion
 - 77,000 Jeff. Co. Expansion members

Affordable Care Act (ACA)

- Marketplace Plans
 Incomes up to 400%
 FPL
 - Individual Income \$48,240
 - Family of Four Income \$98,400
- Premium Tax Credits and Cost Sharing
- Qualified Health Plans
 - Three Carriers in Jefferson County
 - Anthem, Humana, CareSource
- Annual Open Enrollment Period
 - Special Enrollment Periods

Increased Medicaid Revenues under ACA

- Reverse Operating Deficit in FYE 13
- Increase Scope of Services
- Increase Patients Served
- Fund Cost of Living Increases in '14, '15, '16
- Fund Market Salary Increases for Recruitment and Retention of staff
- Fund Needed Capital Improvements
- Saves Metro \$1.1 million annually

Uncertainty Ahead

- 1) Kentucky Medicaid Transformation
 - Sec. 1115 Waiver Application
 - Kentucky Health
- 2) Repeal and Replace ACA
 - American Health Care Act (House Bill)
- 3) Community Health Center Funding Cliff
 - Reauthorization of Health Center Fund

KY 1115 Medicaid Waiver "Kentucky Health"

- Premium Contributions
- Work and Community Engagement
- Lock-out up to 6 months
- Co-pays and Deductibles
- Carve out of Adult Dental and Vision
- My Rewards Account
 - Healthy Behavior Incentives

KY Medicaid 1115 Waiver

- KY Application to CMS
 - Awaiting approval this Summer
 - Implementation January 2015?
- 86,000 Kentuckians projected to lose Medicaid coverage
- Outreach/Enrollment/Navigation Assistance

ACA Repeal and Replace Legislation

- American Health Care Act (AHCA)
 - House Version of Bill
 - Eliminate Medicaid Expansion in 2020
 - Transform Medicaid to Per Capita Cap
 - Reduced Federal Medicaid Funding for Children, Aged and Disabled
 - CBO 23 million Lose Coverage
- Senate Version?

Funding Cliff for Community Health Centers

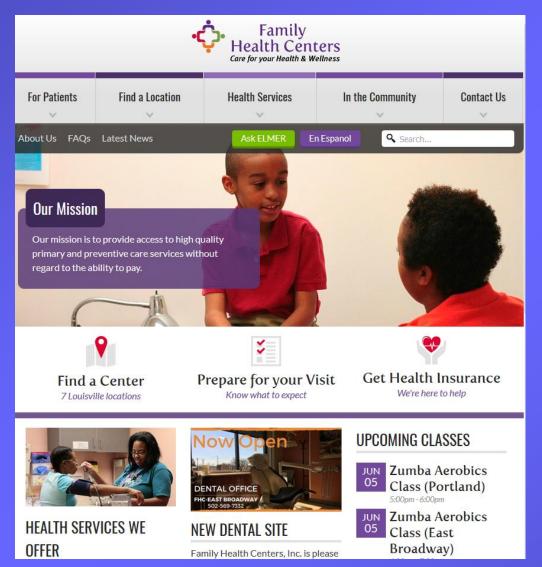
- 70% of CHC funding (\$3.6 Billion)
 must be reauthorized before October 1.
- Closure of more than 2,800 CHC sites nationwide and loss of care to 9 million.
- Impact on FHC
 - \$4.25 million loss, approximately 4,000 patients losing access to care.

Impact on FHC and Metro Government

- Reduction in FHC Patients with Medicaid (>11K)
- Greater demand for FHC services from Uninsured
- Increase in Uncompensated Care
- Cost Reduction Strategies
 - Layoffs
 - Elimination of Services
 - Clinic Closures
- Seek Increased Metro Government Funding

Q&A

www.fhclouisville.org



Bill Wagner, CEO 502-778-4201 bwagner@fhclouisville.org