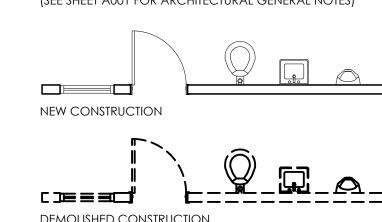
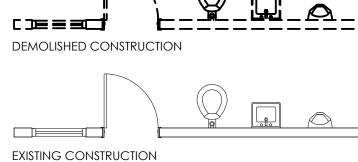


ARCHITECTURAL KEYS LEGEND

(SEE SHEET A001 FOR ARCHITECTURAL GENERAL NOTES)





DENOTES FRAME ELEVATION, SEE FRAME ELEVATIONS, SHEET A701

SCHEDULE SHEET A701 DENOTES ITEM FROM LEGEND. PLAN ELEVATION SECTION NOTES.

DENOTES DOOR NUMBER, SEE DOOR

WALL TYPES. SEE WALL TYPE LEGEND SHEET A001.

DENOTES 2HR FIRE RATED WALL, SEE WALL TYPES FOR WALL CONSTRUCTION.

ARCHITECTURAL KEY NOTES

- P.1 CONVEYOR PIT GRATING BY OWNER.
- P.2 ELECTRIC, SELF CONTAINED WATER COOLER BY OWNER.
- P.3 ALIGN FINISHED FACE OF PARTITIONS.
- P.4 16" DEEP PLYWOOD SHELVING ON HEAVY DUTY ADJUSTABLE STANDARDS. CONFIRM NUMBER OF SHELVES W/ OWNER
- P.5 WALL TYPE "F" ABOVE DOOR AND TO ADJACENT WALL.

P.6 18" GA STAINLESS STEEL CASED OPENING.

- P.7 STAINLESS STEEL BUCKET WELL PROVIDED BY GC.
- P.8 ROOF HATCH AND LADDER. SEE ROOF PLAN AND DETAIL 6/A602.
- P.9 NOT USED.
- P.10 S.S. 3" FILL HEIGHT CORNER GUARD PROVIDED FOR IN STAINLESS STEEL TRIM
- P.11 40" x 40" ALUMINUM DRAINABLE SIGHTPROOF LOUVER.
- P.12 WORK BENCH. REFER TO DETAIL 1/A801.
- P.13 SHELF. REFER TO DETAIL 2/A801.
- P.14 A.V. CABINET BY OWNER.
- P.15 SERVICE SINK, PROVIDED AND INSTALLED BY G.C. SEE PLUMBING DRAWINGS.
- P.16 APPLY PAINTED OSB FROM FLOOR TO CEILING ON WALLS AS SHOWN.
- P.17 ROOF DRAIN & OVERFLOW DRAIN FROM ABOVE, SEE ROOF PLAN & PLUMBING DRAWINGS.
- P.18 NOT USED.
- P.19 NOT USED.
- P.20 STAINLESS STEEL CURB FORM AT PERIMETER OF CURB, SEE CIVIL DRAWINGS. PROVIDED & INSTALLED BY G.C.
- P.21 DELETED P.22 GATE PROVIDED & INSTALLED BY OWNER. SEE ELECTRICAL DRAWINGS
- FOR CONNECTING CONDUIT INFORMATION. P.23 XPT PROVIDED & INSTALLED BY OWNER. SEE ELECTRICAL DRAWINGS FOR CONNECTING CONDUIT INFORMATION. COORDINATE W/
- OWNER INSTALLED VS FUTURE INSTALLATION LOCATIONS. PROVIDE JUNCTION BOXES AT FUTURE LOCATIONS. P.24 FAST PASS PROVIDED & INSTALLED BY OWNER. SEE ELECTRICAL
- DRAWINGS FOR CONNECTING CONDUIT INFORMATION. COORDINATE W/ OWNER INSTALLED VS FUTURE INSTALLATION LOCATIONS. PROVIDE JUNCTION BOXES AT FUTURE LOCATIONS.
- P.25 NOT USED. P.26 NOT USED.
- P.27 SHADED AREA INDICATES VAPOR BARRIER BELOW FLOOR SLAB (AT OFFICE AREA ONLY) 0.3 PERMS PERMEANCE, 2200 GRAMS PUNCTURE RESISTANCE, 45 LBF/IN TENSILE STRENGTH - 10 MIL. MIN.
- P.28 BASE CABINETS, SEE DETAIL 3/A801 (SIM) FOR DETAILS.
- P.29 10' LONG S.S. SLOT DRAIN W/ CATCH BASIN DRAINING TO WASH PIT, SEE PLUMBING DRAWINGS.
- P.30 NOT USED.
- P.31 S.S. SLOT DRAIN, SEE CIVIL DRAWINGS. P.32 NOT USED.
- P.33 NOT USED.
- P.34 NOT USED.
- P.35 SECURITY PANEL ACCESS. SEE ELECTRICAL DRAWINGS. P.36 STAND ALONE DRIVE UP CANOPY - PROVIDED AND DESIGNED BY
- SUPERIOR CANOPIES, CONC FOUNDATION PROVIDED BY G.C. GENERAL CONTRACTOR SHALL SUBMIT FINAL CANOPY SHOP DRAWINGS, SIGNED & SEALED BY A REGISTERED PROFESSIONAL ENGINEER, TO THE BUILDING DEPARTMENT FOR REVIEW AND APPROVAL PRIOR TO BEGINNING CONSTRUCTION OF CANOPY.
- P.37 NOT USED.
- P.38 NOT USED.

JURISDICTION.

- P.39 NOT USED. P.40 KNOX BOX - BASIS OF DESIGN: KNOX BOX MODEL NUMBER 3200, RECESSED - DARK BRONZE. COORDINATE & CONFIRM TYPE,
- P.41 PROVIDE COMPLETE STAINLESS WRAP (HEAD & JAMBS) AT CASED OPENING, SEE DOOR SCHEDULE.

MODEL, AND LOCATION W/ LOCAL FIRE DEPARTMENT /

P.42 STAND ALONE DRIVE UP FOUNDATION - DESIGNED BY SUPERIOR CANOPIES, PROVIDED BY G.C.



K B A INCORPORATED ARCHITECTS

29 High Street Milford, Ohio 45150

© KBA 2022 All Rights Reserved

FLOOR PLAN **CEILING PLAN**

SHEET CONTENTS:

P (513) 752-7800

F (513) 752-7833

CK'D

Checked:MDB



Date: 05/24/22 Job No: 21.170

Received June 6, 2022 Planning & Design Services 22-DDP-0054 **ELEVATION KEY NOTES**

(NOTE: NOT ALL KEYNOTES APPLY TO THIS SHEET) E-1.. LEE MAXBRIC (4" H x 16" L): MANCHESTER SMOOTH (WITH BRIXMENT C31 TERRACOTTA MORTAR COLOR - NO SUBSTITUTIONS WILL BE ACCEPTED)

E-2.. LEE MAXBLOC (8" H x 16" L): LIGHT RANGE BUFF SPLIT FACE (WITH BRIXMENT B100 TAN MORTAR COLOR - - NO SUBSTITUTIONS WILL BE ACCEPTED)

E-3.. MASONRY CONTROL JOINT

E-23 E-40 E-2 E-5

E-23

E-4.. ARCHITECTURAL PRE-FABRICATED ALUMINUM CANOPY -COLOR TO MATCH: DRI-DESIGN CHAMPAGNE DRI-028. SEE CORRESPONDING DETAILS.

E-5.. KAWNEER ENCORE STOREFRONT SYSTEM - FINISH #18

E-6.. LEE MAXBLOC (4" H x 16" L): LIGHT RANGE BUFF SPLIT FACE (WITH BRIXMENT B100 TAN MORTAR COLOR - NO SUBSTITUTIONS WILL BE ACCEPTED)

E-7... .050 ALUMINUM BREAK METAL OVER EXTERIOR GRADE PLYWOOD. FINISH: KYNAR 70% 2-COAT, COLOR: DRI-DESIGN CHAMPAGNE DRI-028

E-8.. DRI-DESIGN ARCHITECTURAL ALUMINUM WALL PANEL -VERTICAL RUNNING BOND PATTERN. 2'-0" x 4'-0" TYPICAL PANEL SIZE. FINISH: KYNAR 70% 2-COAT, COLOR: DRI-DESIGN CHAMPAGNE DRI-028

E-9.. PREFORMED METAL CORNICE FASCIA/COPING, REFER TO DETAIL 2/A601. FINISH: KYNAR 70% 2-COAT, COLOR: DRI-DESIGN CHAMPAGNE DRI-028.

E-10.. 40" x 40" ALUMINUM DRAINABLE SIGHTPROOF LOUVER, WITH INSECT SCREEN - FINISH: KYNAR 70% 2 COAT, COLOR: TBD AS SELECTED BY ARCHITECT BY MFR'S PREMIUM FULL RANGE OF COLORS. COLOR TO MATCH BRICK COLOR.

E-11.. NOT USED. E-12.. ROOF OVERFLOW DRAIN W/ DECORATIVE OUTLET, SEE PLUMBING DWGS.

E-13.. NOT USED.

E-14.. GATE: REFER TO DETAIL ON SHEET A701.

E-15.. MIN. 4" GALVANIZED STEEL POST WITH 2'-0" DEEP POST SLEEVE SET IN 12" DIA. x 3'-6" DEEP CONCRETE FOUNDATION WITH GATE

E-16.. GATE PROVIDED & INSTALLED BY OWNER. SEE ELECTRICAL DRAWINGS FOR CONNECTING CONDUIT INFORMATION.

E-17.. PREFORMED METAL COPING - FINISH: KYNAR 70% 2 - COAT,

COLOR: DRI-DESIGN CHAMPAGNE DRI-028 E-18.. 6" CONCRETE FILLED STEEL BOLLARD WITH PLASTIC COVER,

E-19.. STOREFRONT / CURTAINWALL MULLION TO ALIGN WITH DRI-DESSING PANEL JOINT IN SAME RUNNING BOND PATTERN (TYP.) E-20.. CASHIER CANOPY STRUCTURAL SUPPORT AND FASCIA. PROVIDED BY OTHERS. COORDINATE WITH OWNER. FINISH: KYNAR 70% 2-COAT, COLOR: DRI-DESIGN CHAMPAGNE DRI-028

E-21.. NOT USED.

SEE 6/A801.

E-22.. TUBE STEEL COLUMN - FINISH TO MATCH CANOPY FASCIA WITH INDUSTRIAL ENAMEL PAINT AND PRIMER

E-23.. (8" H x 48" L) STONE SILL/WATER TABLE. CUSTOM CAST STONE: LIGHT BUFF. (WITH BRIXMENT C-105 TYPE N MORTAR COLOR - NO SUBSTITUTIONS WILL BE ACCEPTED).

E-24.. NOT USED.

E-25.. CONC. FOUNDATION, SEE STRUCTURAL DWGS.

E-26.. DELETED

E-27.. NOT USED. E-28.. NOT USED.

E-29.. NOT USED.

E-34.. NOT USED.

E-30.. NOT USED. E-31.. (4" H X 48" L) CAST STONE PARAPET CAP / COPING. CUSTOM CAST STONE: LIGHT BUFF (WITH BRIXMENT C-105 TYPE N MORTAR COLOR - NO SUBSTITUTIONS WILL BE ACCEPTED).

E-32.. METAL PANEL INSTALLER SHALL COORDINATE BOTTOM OF

METAL PANELS W/ FINISHED GRADE. E-33.. NOT USED.

E-35.. CASHIER CANOPY CONCRETE FOUNDATION, DESIGNED BY CANOPY PROVIDER, INSTALLED BY G.C.

E-36.. NOT USED.

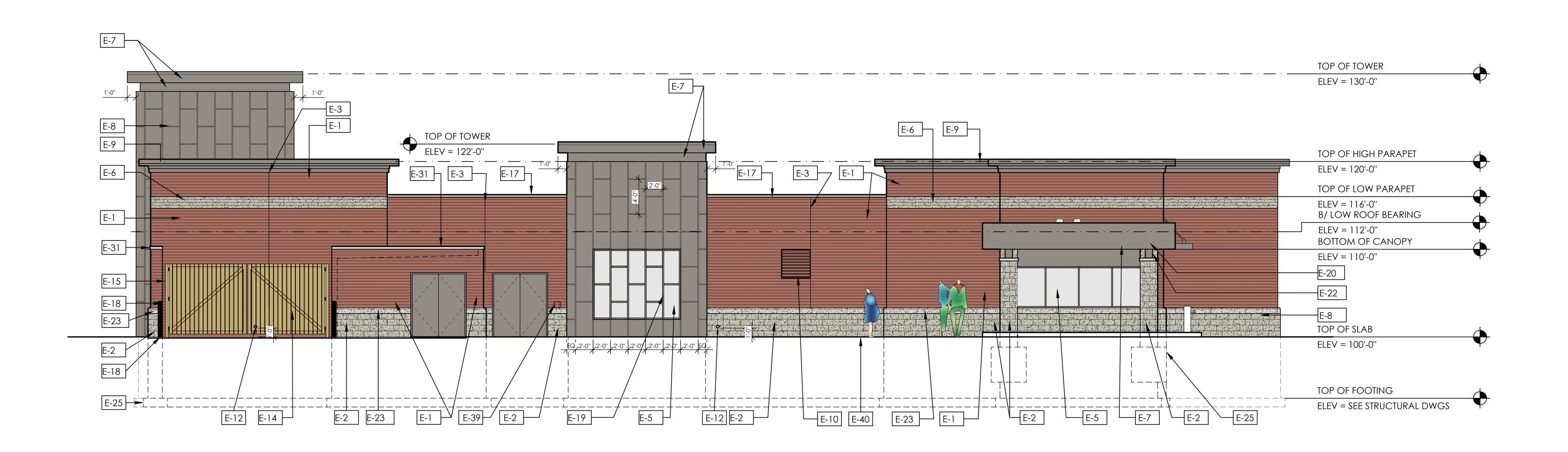
E-37.. NOT USED. E-38.. NOT USED.

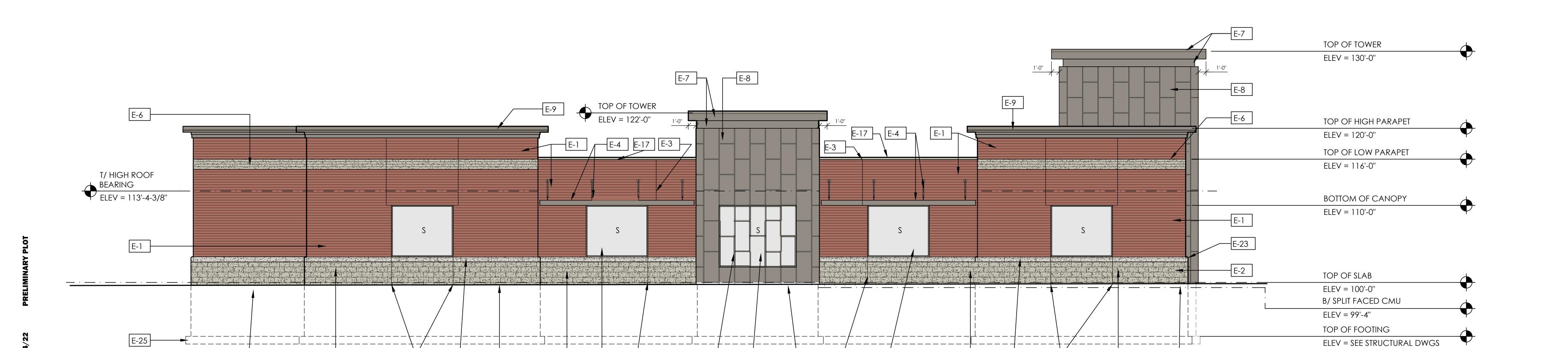
E-39.. KNOX BOX, SEE FLOOR PLAN. E-40.. PROVIDE SPLIT FACED CMU @ ALL SPILT FACED CMU LOCATIONS TO ONE COURSE BELOW TUNNEL FINISHED FLOOR

SLAB ELEVATION. PROVIDE EXPANSION MATERIAL AT PERIMETER OF

SLAB. (TYPICAL). E-41.. NOT USED.

KBA INCORPORATED ARCHITECTS P (513) 752-7800 F (513) 752-7833 29 High Street Milford, Ohio 45150 © KBA 2022 All Rights Reserved **SHEET CONTENTS: ELEVATIONS**





E-19 E-5

E-3





Date: 05/24/22 Job No: 21.170

E-32

E-2

3/16" = 1'-0"

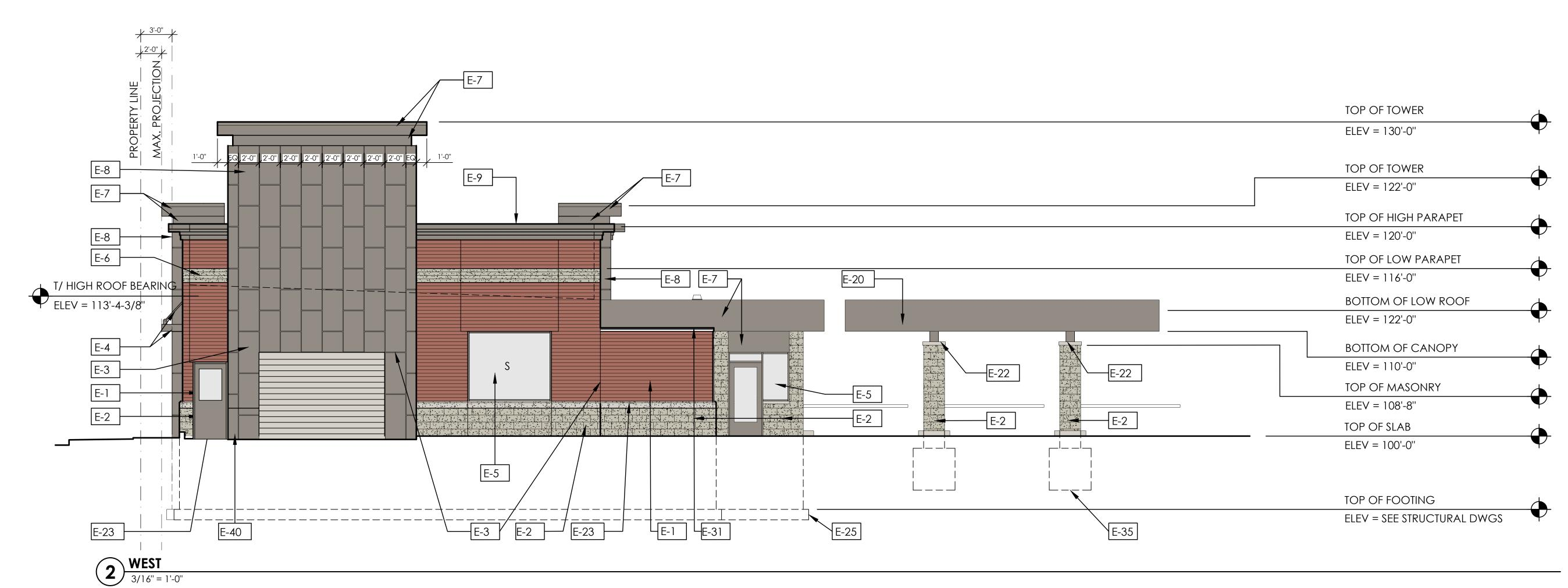
E-32 E-3

E-2 E-23 E-3

— LINE OF APPROXIMATE

AT MIDWAY LANE

LOCATION OF SIDE WALK



ELEVATION KEY NOTES

(NOTE: NOT ALL KEYNOTES APPLY TO THIS SHEET) C31 TERRACOTTA MORTAR COLOR - NO SUBSTITUTIONS WILL BE

E-1.. LEE MAXBRIC (4" H X 16" L): MANCHESTER SMOOTH (WITH BRIXMENT

E-2.. LEE MAXBLOC (8" H X 16" L): LIGHT RANGE BUFF SPLIT FACE (WITH BRIXMENT B100 TAN MORTAR COLOR - - NO SUBSTITUTIONS WILL BE

E-3.. MASONRY CONTROL JOINT

E-4.. ARCHITECTURAL PRE-FABRICATED ALUMINUM CANOPY - COLOR TO MATCH: DRI-DESIGN CHAMPAGNE DRI-028. SEE CORRESPONDING

E-5.. KAWNEER ENCORE STOREFRONT SYSTEM - FINISH #18 CHAMPAGNE E-6.. LEE MAXBLOC (4" H X 16" L): LIGHT RANGE BUFF SPLIT FACE (WITH BRIXMENT B100 TAN MORTAR COLOR - NO SUBSTITUTIONS WILL BE ACCEPTED)

E-7.. .050 ALUMINUM BREAK METAL OVER EXTERIOR GRADE PLYWOOD. FINISH: KYNAR 70% 2-COAT, COLOR: DRI-DESIGN CHAMPAGNE DRI-028 E-8.. DRI-DESIGN ARCHITECTURAL ALUMINUM WALL PANEL - VERTICAL RUNNING BOND PATTERN. 2'-0" X 4'-0" TYPICAL PANEL SIZE. FINISH: KYNAR 70% 2-COAT, COLOR: DRI-DESIGN CHAMPAGNE DRI-028

E-9.. PREFORMED METAL CORNICE FASCIA/COPING, REFER TO DETAIL 2/A601. FINISH: KYNAR 70% 2-COAT, COLOR: DRI-DESIGN CHAMPAGNE

E-10.. 40" X 40" ALUMINUM DRAINABLE SIGHTPROOF LOUVER, WITH INSECT SCREEN - FINISH: KYNAR 70% 2 COAT, COLOR: TBD AS SELECTED BY ARCHITECT BY MFR'S PREMIUM FULL RANGE OF COLORS. COLOR TO MATCH BRICK COLOR.

E-11.. NOT USED.

E-12.. ROOF OVERFLOW DRAIN W/ DECORATIVE OUTLET, SEE PLUMBING DWGS.

E-13.. NOT USED.

E-14.. GATE: REFER TO DETAIL ON SHEET A701.

E-15.. MIN. 4" GALVANIZED STEEL POST WITH 2'-0" DEEP POST SLEEVE SET IN 12" DIA. X 3'-6" DEEP CONCRETE FOUNDATION WITH GATE HINGES E-16.. GATE PROVIDED & INSTALLED BY OWNER. SEE ELECTRICAL DRAWINGS FOR CONNECTING CONDUIT INFORMATION.

E-17.. PREFORMED METAL COPING - FINISH: KYNAR 70% 2 - COAT, COLOR: DRI-DESIGN CHAMPAGNE DRI-028

E-18.. 6" CONCRETE FILLED STEEL BOLLARD WITH PLASTIC COVER, SEE

E-19.. STOREFRONT / CURTAINWALL MULLION TO ALIGN WITH DRI-DESSING PANEL JOINT IN SAME RUNNING BOND PATTERN (TYP.)

E-20.. CASHIER CANOPY STRUCTURAL SUPPORT AND FASCIA. PROVIDED BY OTHERS. COORDINATE WITH OWNER. FINISH: KYNAR 70% 2-COAT, COLOR: DRI-DESIGN CHAMPAGNE DRI-028 E-21.. NOT USED.

E-22.. TUBE STEEL COLUMN - FINISH TO MATCH CANOPY FASCIA WITH

E-23.. (8" H X 48" L) STONE SILL/WATER TABLE. CUSTOM CAST STONE: LIGHT BUFF. (WITH BRIXMENT C-105 TYPE N MORTAR COLOR - NO SUBSTITUTIONS WILL BE ACCEPTED).

E-24.. NOT USED.

E-25.. CONC. FOUNDATION, SEE STRUCTURAL DWGS.

E-26.. DELETED

E-27.. NOT USED.

E-28.. NOT USED. E-29.. NOT USED.

E-30.. NOT USED.

E-31.. (4" H X 48" L) CAST STONE PARAPET CAP / COPING. CUSTOM CAST STONE: LIGHT BUFF (WITH BRIXMENT C-105 TYPE N MORTAR COLOR - NO SUBSTITUTIONS WILL BE ACCEPTED).

E-32.. METAL PANEL INSTALLER SHALL COORDINATE BOTTOM OF METAL PANELS W/ FINISHED GRADE.

E-33.. NOT USED.

E-34.. NOT USED.

E-35.. CASHIER CANOPY CONCRETE FOUNDATION, DESIGNED BY CANOPY PROVIDER, INSTALLED BY G.C.

E-36.. NOT USED.

E-37.. NOT USED.

E-38.. NOT USED.

E-39.. KNOX BOX, SEE FLOOR PLAN.

E-40.. PROVIDE SPLIT FACED CMU @ ALL SPILT FACED CMU LOCATIONS TO ONE COURSE BELOW TUNNEL FINISHED FLOOR SLAB ELEVATION. PROVIDE EXPANSION MATERIAL AT PERIMETER OF SLAB. (TYPICAL). E-41.. NOT USED.



EXTERIOR ELEVATIONS





Date: 05/24/22 Job No: 21.170

Received June 6, 2022