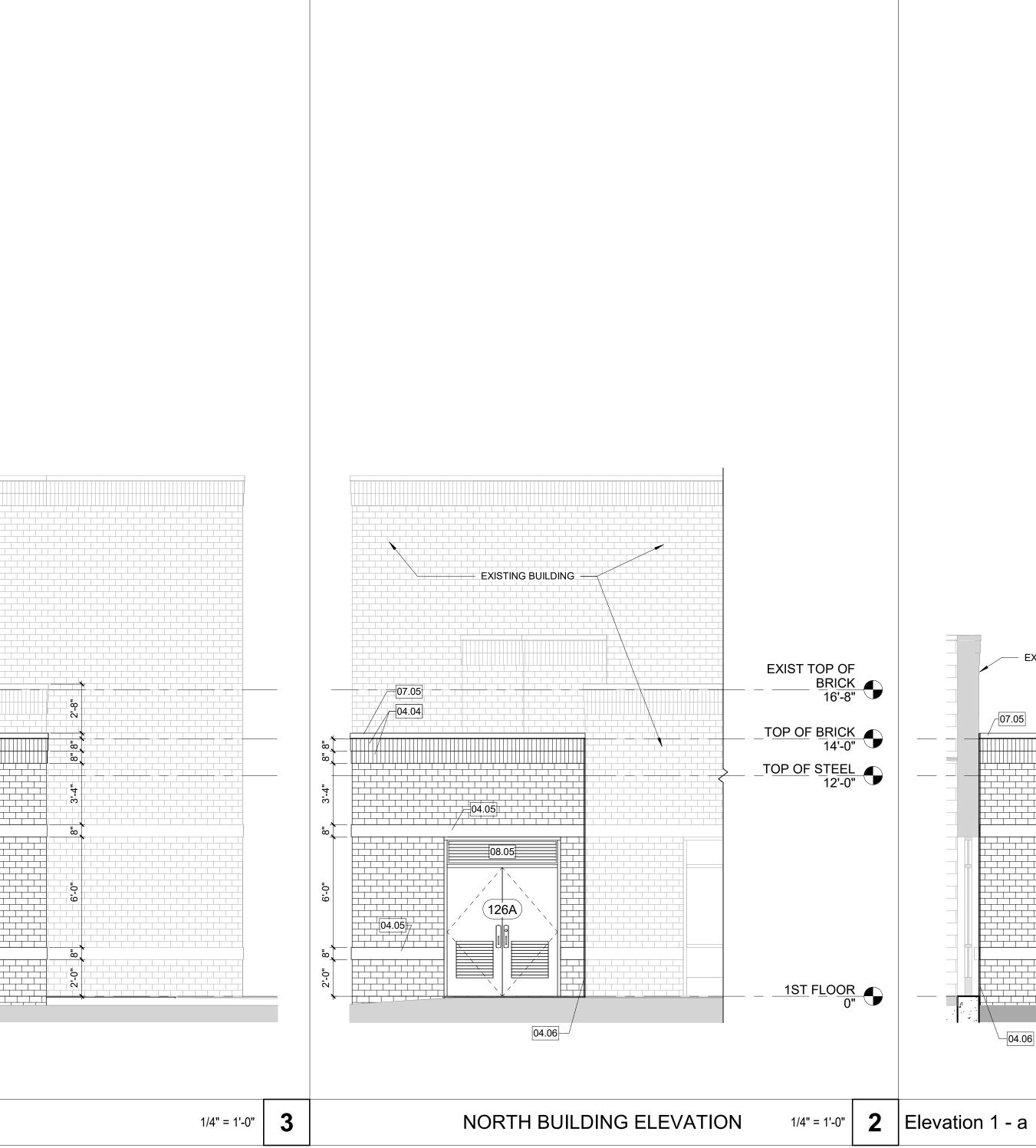


Planning and Design



KEYNOTES		
NUMBER	NOTE	
04.04	8" UTILITY BRICK SOLDIER COURSE - TO MATCH EXISTING	
04.05	PRECAST STONE ACCENT BAND PROJECTED 3/8"	
04.06	EXPANSION JOINT	
04.07	CONTROL JOINT	
07.05	METAL PARAPET CAP TO MATCH EXISTING	
08.04	24" WIDE X 72" TALL ALUMINUM LOUVER	
08.05	72" WIDE X 16" TALL ALUMINUM LOUVER - COORDINATE WITH HM DOOR FRAME	
22.02	NEW ROOF OVERFLOW, PIPE TO EXTERIOR AT GRADE (REF MEP)	

KEY LEGEND

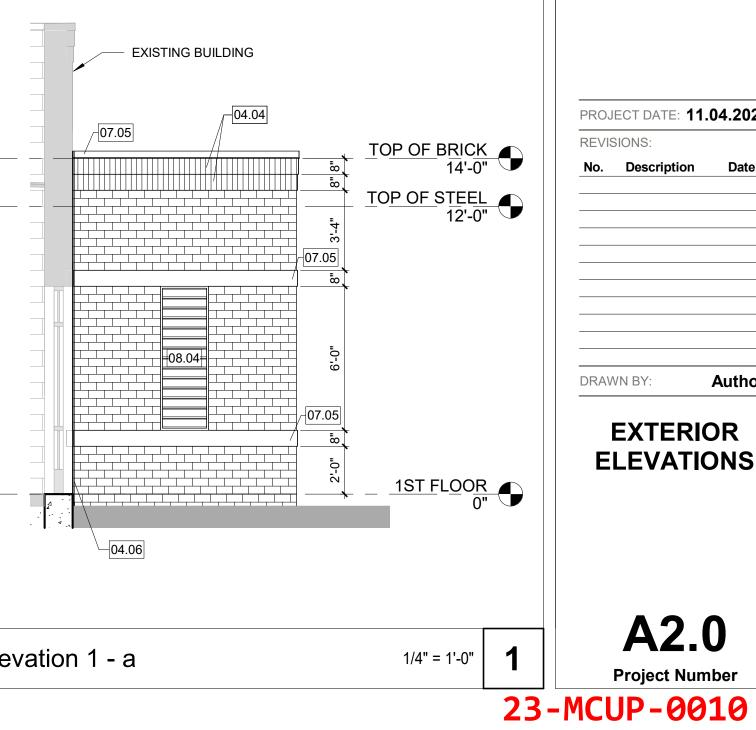
- KEY NOTES INDICATOR.
- DOOR INDICATOR. REFER TO SHEET A7.0
- WALL PARTITION TYPES. REFER TO SHEET A1.1

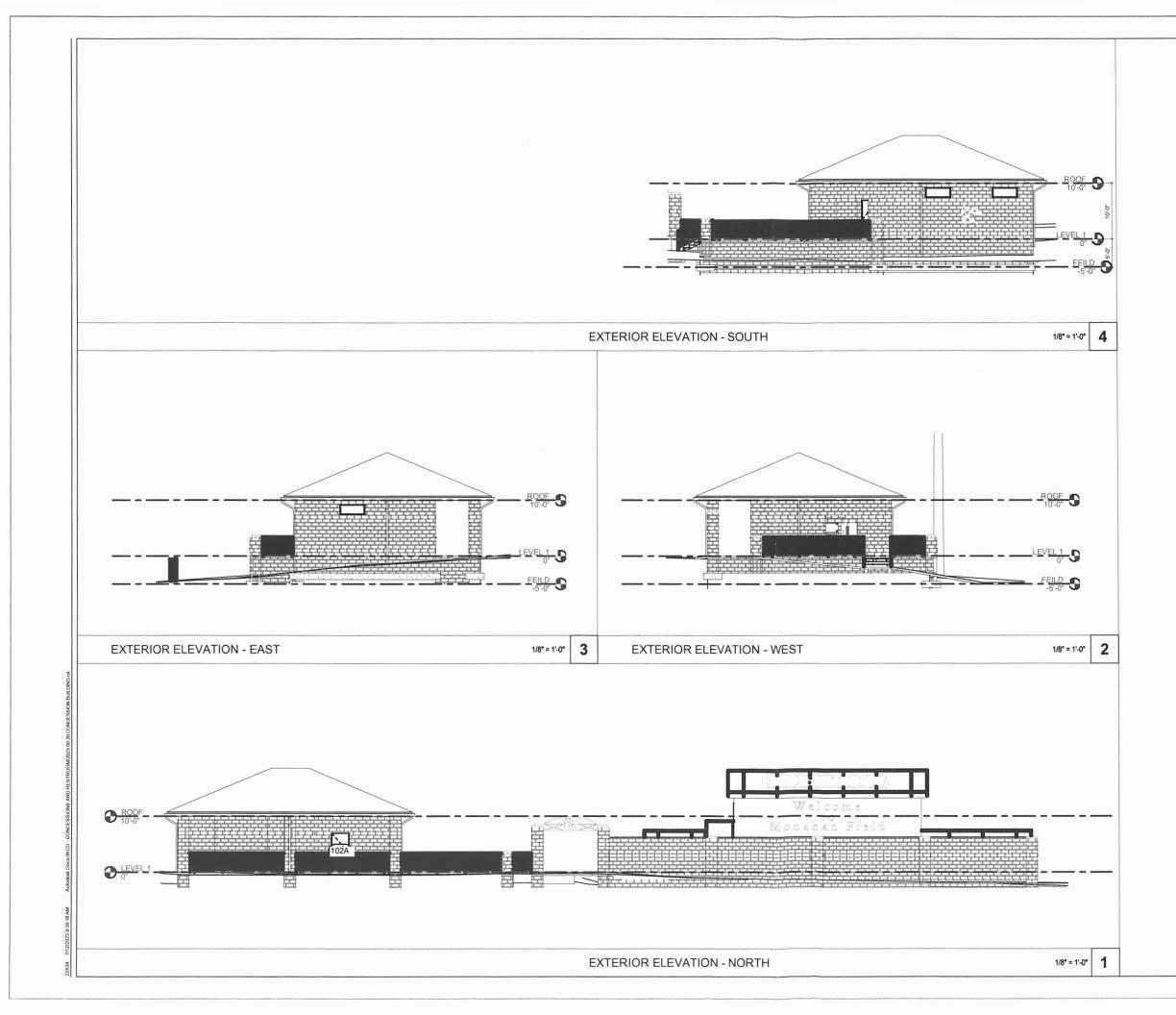
WINDOW. REFER TO SHEET A7.0

GENERAL NOTES

- 1. ALL DIMENSIONS, UNLESS OTHERWISE NOTED, ARE SHOWN FROM FINISH
- WALL FACE TO FINISH WALL FACE, OR CENTERLINE OF STRUCTURAL COLUMN. 2. ONLY NEW WALLS AND DOORS ARE TAGGED.
- 3. REFER TO ENL. FLOOR PLANS FOR ADDITIONAL ANNOTATIONS & INTERIOR ELEVATION TAGS.







	copyright 2023 poter architects, pile. Desages internet area design content bill of the state of regional which go in a more than the should be written astrant of paler activation, pile ARCHITECT'S SEAL
FOOT BALL	50% SUBMITTAL KCD - NEW CONCESSION BUILDING 4100 SPRINGDALE RD, LOUISVILLE, KY 40241
N	PROJECT DATE: 07.12.2023 REVISIONS: No: Description Date Description Date DRAWN BY: Author EXTERIOR ELEVATIONS
	A2.0 Project Number

JCI 1/2023

Y marked

PLAUNING & DESIGN SERVICES

23-MLI

