

Louisville Downtown Management District



LOUISVILLE DOWNTOWN PARTNERSHIP

### Louisville Downtown Partnership

Louisville Downtown Management District EIP & Budget 2016 Rebecca Matheny, Executive Director

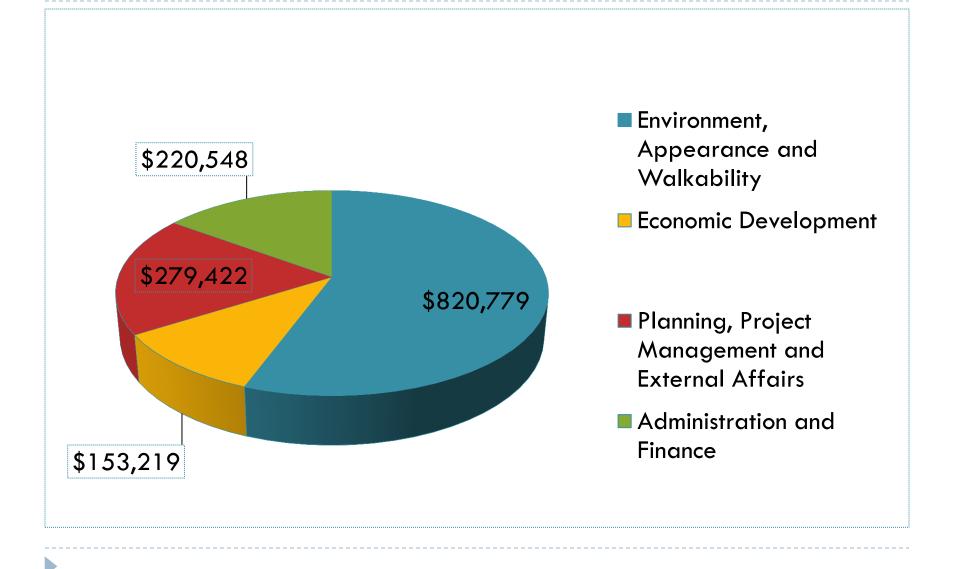
### 2016 Operating Budget Recommendation - Income

Categories / Accounts	2016 Budget	Aug-2015 Forecast	Variance		2015 Budget	2016 Budget Assumptions / Notes
			\$\$	%		
INCOME						
4000-00 · Assessments	1,177,917	1,138,853	39,063	3.4%	1,127,000	Based on 2016 PVA assessment projections @ 95%
4180-00 · Contracts for Services	205,694	202,546	3,148	1.6%	197,000	KICC, METRO, Arena Authority & KY Lottery (3.1K)
4190-00 · Downtown Partners	10,000	7,500	2,500	33.3%	10,000	Downtown Partners (renewed campaign)
4600-00 · Sponsorships	17,900	16,100	I,800	11.2%	0	Event Sponsorships (Cornerstone, Living Tour, METRO Grant - Day of the Dead)
4820-00 · Banner Program	15,750	15,740	10	0.1%	23,000	Banner sponsorships & fees for services
4820-05 · Support Services - BBB	3,881	20,354	(16,473)	-80.9%	2,500	Addt'l services billed to and paid by LDDC and/or supported by other grants/donations/sponsorships
4820-10 · Beautification	55,000	55,400	(400)		0	Beautification sponsorships
4840-00 · Event Income	3,000	3,045	(45)	-1.5%	0	Cornerstone Awards ticket sales
4860-00 · Friday Hop Sponsors / Income	18,750	18,050	700	3.9%	31,000	Republic Bank, et al
Total Income	1,507,892	1,477,588	30,304	2.1%	1,390,500	

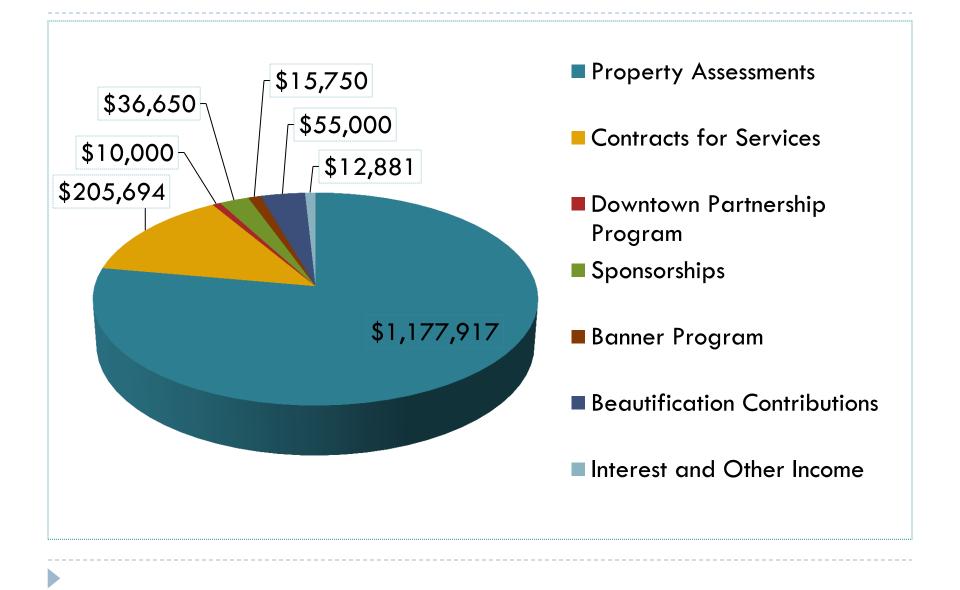
### Expenses

Categories / Accounts	2016 Budget	Aug-2015 Forecast	Variance		2015 Budget	2016 Budget Assumptions / Notes
EXPENSES			\$\$	%		
5000-01 · Environmental /Appearance /Use	820,779	796,113	(24,667)	-3.1%	734,033	Increased street presence with associated expense
5000-00 · Clean and Safe program	610,786	582,129	(28,656)	-4.9%	582,000	Increase coverage 11 hrs/wk; staff retention adj.
5000-05 · Support Services	3,881	20,354	16,473	0.0%	0	Cost for addr'l services , i.e. LDMD event support, econ. dev. activites & other services paid by LDDC
5000-10 · Beautification	55,000	55,400	400	0.0%	0	Flower pots, tree wells, plant material & supplies
5100-10 · Maintenance & Repair	19,400	18,639	(761)	-4.1%	27,000	Separated Maintenance & Repairs/Fuel - see below
5100-11 · Equipment - Fuel	6,000	7,644	1,644	21.5%	0	Separated Maintenance & Repairs/Fuel - see above
5100-12 · Streetscape & Banners	8,681	7,644	(1,037)	-13.6%	9,000	Banner purchase, increased due to BID expansion
5100-21 · Small Repairs	2,000	1,787	(213)	-11.9%	5,500	Misc. small equipment repairs/part replacement
5400-80 · Personnel Expenses	115,032	110,160	(4,872)	-4.4%	110,533	28.0% total compensation
5000-20 · Economic Development	153,229	148,446	(4,783)	-3.2%	142,912	
5500-10 · Pedestrian Counts	9,760	9,312	(448)	-4.8%	8,000	Three counts including pedways during bball season
5500-30 · Business Development Marketing	4,300	4,290	(10)	-0.2%	0	Visitor Maps
6900-04 · Downtown Living Tour	5,000	5,286	286	5.4%	5,000	
7050-00 · Business Development Services	25,300	25,300	0	0.0%	25,300	LDDC MOA-Scope of Services 46%
7050-80 · Personnel	108,869	104,259	(4,611)	-4.4%	104,612	26.5% total compensation
5000-40 · Planning / Proj Mgmt / External	279,412	264,648	(14,763)	-5.6%	262,196	
5290-10 · Marketing	42,100	42,250	150	0.4%	49,000	Mktg & promo materials, i.e. posters, brochures, signage
5290-20 · Events	29,000	29,196	196	0.7%	33,000	Heart Candy; NCAA; Cornerstone; YUM! Plaza (2); Universal Calendar Launch; 4th St. Bus. Assoc., etc.
5290-30 · Website / App System	28,800	18,450	(10,350)	-56.1%	2,400	Social Media + Phase 2 Website 24K 50/50 = 12K
5300-35 · First Friday Hop Expenses	44,410	44,314	(96)	-0.2%	25,000	
5300-30 · Zero Bus - TARC	25,000	25,000	0	0.0%	36,000	
6900-80 · Personnel	110,102	105,439	(4,663)	(0)	105,796	26.8% total compensation
5000-60 · Administration & Finance	220,548	224,085	3,344	1.5%	209,321	
5509-90 · Financial Services	29,700	29,700	0	0.0%	29,700	LDDC MOA-Scope of Services 54%
5510-00 · Professional Services	12,000	22,913	10,913	47.6%	7,000	MCM Consulting Services 1.5K 50/50; Audit 7.5K; \$750/Q for bookeeping consult
5551-00 · Office Space, Phone & Data Serv	61,140	57,843	(3,297)	-5.7%	50,000	Data services inc. \$345/mo., from 3MB to 20MB
5552-00 · Equipment, Supplies, Postage	10,238	10,275	37	0.4%	12,000	
5558-00 · Travel, Training & Meetings	13,000	12,939	(61)	-0.5%	13,000	Learning trip, May-Jun
5800-00 · Insurance	14,465	3,63	(833)	-6.1%	13,600	5% increase Jul-2016
6580-50 · Personnel	76,825	73,571	(3,254)	-4.4%	73,821	18.7% total compensation
6180-00 · Other Expenses	3,180	3,213	33	1.0%	10,200	Supplies, memberships, Amazon, bank fees, misc.
Total Expenses	1,473,968	1,433,352	(40,616)	-2.8%	1,348,462	
Net Income	33,924	44,236	(10,312)	-23.3%	42,038	
4850-00 Other Income - Interest	6,000	6,277	277	4.4%	6,000	
5710-00 Other Expenses - Depreciation	39,924	39,924	(0)	0.0%	41,885	
NET OPERATING INCOME	0	10,589	(10,588)	-100.0%	6,153	
NET OF ERATING INCOME	U	10,569	(10,568)	-100.0%	0,155	





### Income

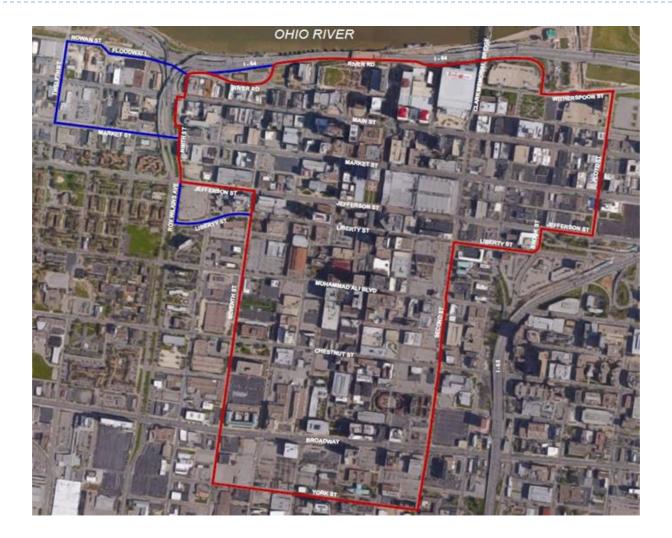


## Research

**LDMD** maintains an extensive database of information on nearly every aspect of Downtown. This includes over 175 fact sheets and inventories covering economic information, demographic information and data on the physical environment.

- Data Categories and Fact Sheets Maintained
- Investment and Development
- Hospitality
- Office Space
- Transportation and Parking
- Residential
- Retail Space
- Streetscape and Built Environment

## **BID Expansion**



# Marketing, Communication & Events

#### 2015 Initiatives

- Gonzofest
- Idea Festival Support
- Day of the Dead
- South Fourth St. Retail Support
- Light up Louisville Support
- NCAA Division II Fall Festival Support
- Resurfaced Support (pictured right)  $\rightarrow$
- Color Run
- LCVB Convention Assistance and Support
- Greater Louisville Sports Commission Event
- Virtual Block Watch
- Utility and Infrastructure Coordination
- NCAA Men's Basketball Block Party Support
- Re-Opening of Guthrie Street
- 10-Year Anniversary of Beautification Program



# Physical Improvements & Safety

Some of the services provided include but are not limited to:

- 16 Ambassadors Over 27,000 staff hours of on-street services throughout the year
- **138,000 lbs.** of trash collected from daily litter pickup throughout the district
- 31,500 served by Hospitality Assistance
- •1,300 graffiti tags removed
- Power Washing
- •1,850 block faces of weed abatement
- Panhandling Outreach
- Motorist Assistance
- •738 served by Safety Escorts
- Snow removal at crosswalks



# **Special Beautification Programs**

- 332 trees planted and maintained through MSD grants and private sector partnerships
- 191 Flower pots planted and maintained
- 2,300 waterings per month during growing season
- Expansion of beautification plantings from 37 tree wells to 65
- Implementation of Porous Pave
  Tree Well Project for Sustainable
  Tree Wells



## 2015 Annual Report

#### The Annual Report highlights LDP accomplishments from 2015 and how we will build on those in 2016 to further our mission.

#### FOSTER BUSINESS DEVELOPMENT – "In 2016, We Will" (pg. 5)

- Locate a grocery in downtown
- Help launch Louisville's first bike share program
- Host the 6<sup>th</sup> annual 'State of Downtown' event
- Continue to recruit new retail and restaurant businesses to open downtown locations

PLACEMAKING - "In 2016, We Will" (pg. 6)

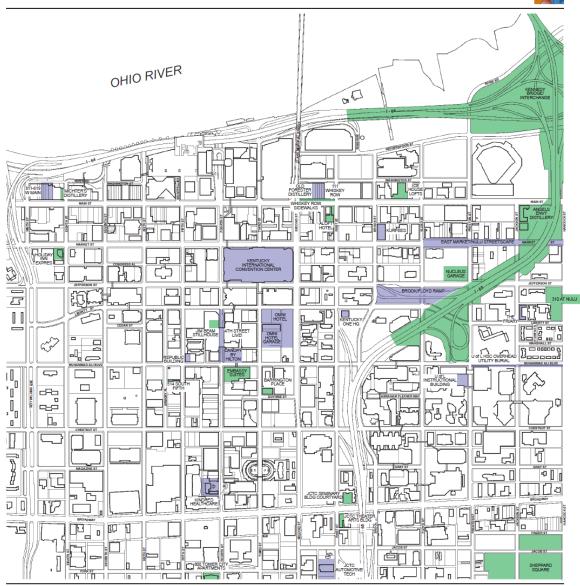
- Project manage streetscape improvements
- Initiate a 'Bourbon District'
- Provide LDMD services past the 'Ninth St. divide'
- Begin the conversion of downtown streets to two-way
- Facilitate the development of Whiskey Row

#### DETAILS THE APPROVAL OF THE DOWNTOWN MASTER PLAN

#### HIGHLIGHTS THE BOURBON DISTRICT PROJECT



#### **Current Development**





2013 Downtown Master Plan, approved August 3, 2015

Legend

Projects Underway

Projects Announced

#### Louisville Central Business District Prepared By: Louisville Downtown Partnership