















## **Areas of Impact**



### **Early Childhood Success**

Children enter school ready for succes



**Financial Independence** 

Individuals/families improve their socioeconomic status and can provide for themselves



#### **Youth Success**

Youth gain the knowledge, skills, and belief needed to graduate college and career ready



### **Healthy Lives**

Individual's/families' basic needs are met and they achieve better health outcomes




### Goal


Create the opportunity for all people to achieve their full potential











### **Mobilize Resources**

Financial Resources Volunteers Community

## **Build Stronger Communities**

#### **Direct Services and Supports**

(Funding and technical assistance to partners who provide services and supports to individuals and families)

#### **Systems Improvement**

(Increased community capacity via training, bestpractice sharing, policy change, leading collective impact, convening, partnerships)

### **Change Lives**

Improved Early Childhood Success School readiness

Improved Youth Success
Graduate school college/career ready

Improved Financial Independence Strengthen financial stability Attain jobs

#### **Improved Health**

Meet Basic Needs Access to Healthcare Services











### **STRENGTHEN COMMUNITIES**

#### **Direct Supports and Services**

# of children (0-5) enrolled in high-quality early childhood programs # of families, caregivers provided with information, resources, tools, trainings and/or teaching skills

#### **Systems Improvement**

# of policies promoted, enacted or modified to promote childhood success # of community partners organized, led, and/or managed by United Way # of early childhood staff trained to provide quality programs and/or services

### **CHANGE LIVES**

#### **Outcomes**

% of children (0-5) served who achieve developmental milestones % of children served who are proficient on school readiness assessments



## **Excellence Academy**



**2X** 

Children in our EA centers are 2X more likely to be ready for kindergarten compared to like peers



82%


Teachers in our EA centers have a 82% retention rate compared to a 66% national average



High-quality child care is essential to enable parents to get and keep a job

### **Youth Success**







#### GOAL

Youth gain the knowledge, skills, & belief to graduate college/career ready



MOBILIZE
RESOURCES
Total # of volunteers
Total \$ amount of
resources invested

### STRENGTHEN COMMUNITIES

**Direct Supports and Services** 

# of elementary/middle/high school youth served who participate in school and/or community-based out-of-school time programs and/or receive individualized supports

#### **Systems Improvement**

# of policies promoted, enacted or modified to promote youth success # of community partners organized, led, and/or managed by United Way # of youth development staff trained to provide quality programs, services

#### **CHANGE LIVES**


#### **Outcomes**

% youth served who graduate high school on time

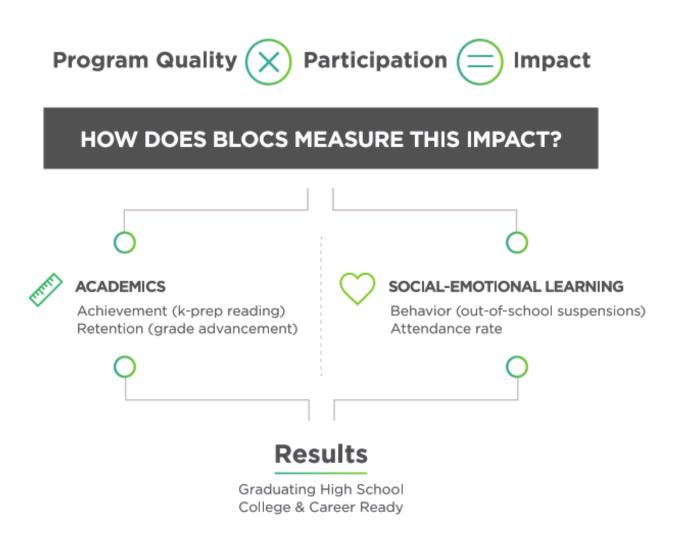
% of youth served who gain post-secondary employment, further education, or credentials

% of youth served who maintain satisfactory or improve school attendance





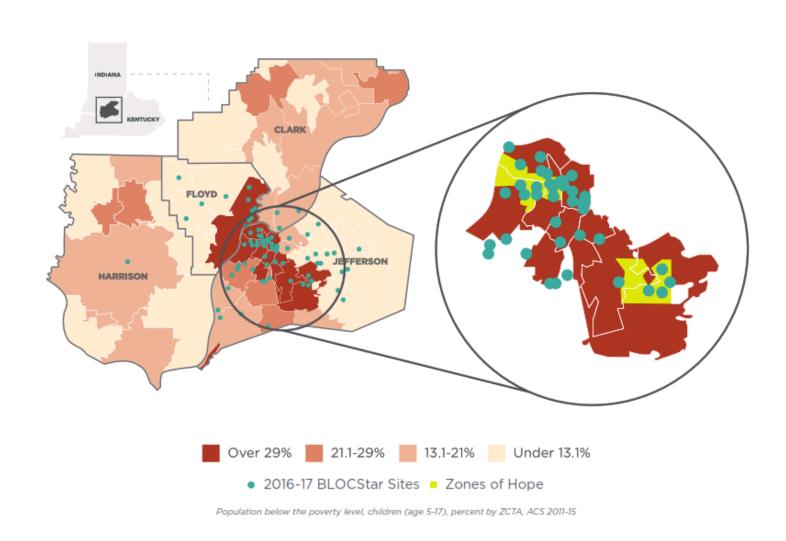
## **Out-of-School Time Logic Model**







## **BLOCStars Site Map**



## Financial Independence









### STRENGTHEN COMMUNITIES

#### **Direct Supports and Services**

# individuals served who receive job skills training # of individuals served who access affordable housing, financial products, and services

#### Systems Improvement

# of policies promoted, enacted, or modified to promote economic mobility

# of community partners organized, led, and/or managed by United Way

# of financial sector staff trained to deliver quality services

#### **CHANGE LIVES**

#### **Outcomes**

Total dollar amount of refunds returned to individuals/families through VITA % of individuals served who increase disposable income by accessing benefits and/or reducing costs

% of individuals served who gain employment



## Siemer Institute

### **Stable Homes**

### **Thriving & Resilient Families**

### **Successful Students**



129

Families currently served



82%

Increasing income



88%

Maintaining housing

## **Healthy Lives**







#### **GOAL**

Individual's/families' basic needs are met & they achieve better health outcomes



MOBILIZE
RESOURCES
Total # of volunteers
Total \$ amount of
resources invested

#### STRENGTHEN COMMUNITIES

#### **Direct Supports and Services**

# of individuals served participating in physical activity and/or healthy food access/nutrition programs

# of individuals served with access to healthcare services

#### Systems Improvement

# of policies promoted, enacted or modified to promote health # of community partners organized, led, and/or managed by United Way # of health sector staff trained to deliver quality services

### **CHANGE LIVES**

#### **Outcomes**

% of children/adults served who achieve a healthy weight

% of babies served born at a healthy weight

% of children/adults served who adopt healthy behaviors

% of mothers served who access prenatal care







Each year, 2-1-1 connects more than 110,000 individuals to the help they need



10,612

Connections to housing or utilities assistance



1,934

Connections to food assistance



1,229

Connections to homeless shelters or drop-in centers



1,155

Connections to physical or mental health services



869

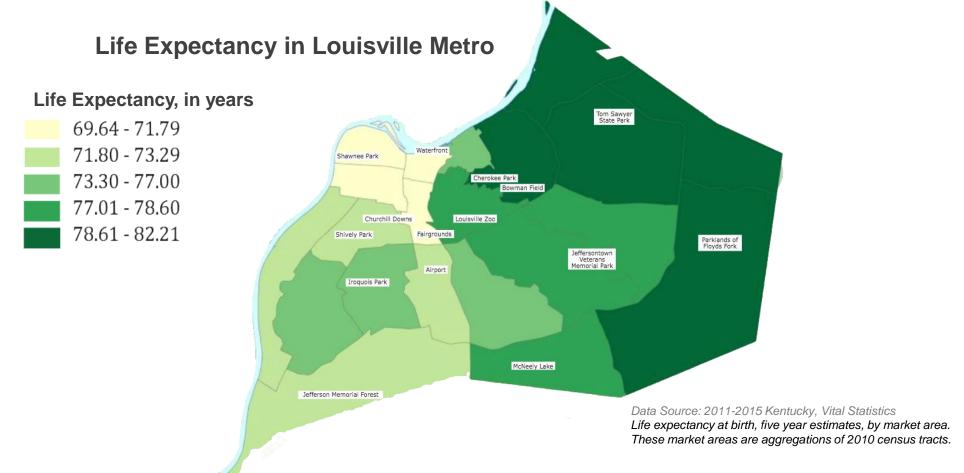
Connections to finance or finding a job

### **Black Male Achievement**



### **Our focus:**

Transform and create systems and policies to generate equitable outcomes for black men and boys in Louisville.









**Equitable Outcomes** for Community



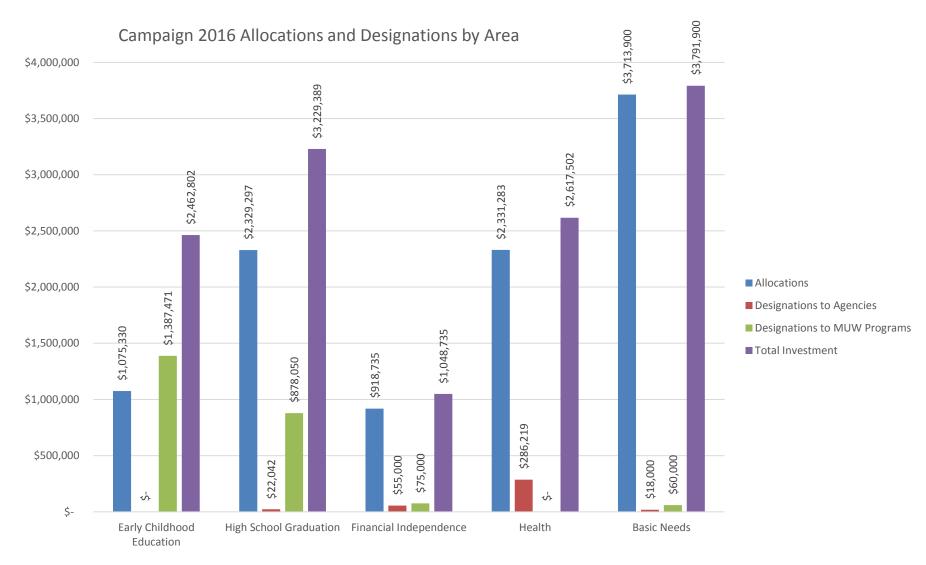
Messaging



**Improved Youth Success** 



## **Breakdown of Funds by Area**





## **Community Leadership**

Education







# Financial Independence





### Health







## **Programmatic Operating Budget**

## Metro United Way Fiscal Year 2017/2018 Operating Budget

### **Programmatic Operating Budget**

Early Childhood Success	\$ 879,806
Youth Success/High School Graduation	\$ 470,694
Financial Independence	\$ 188,467
Basic Needs & Health	\$ 232,256
Community Engagement	\$ 747,038
Community Building and Investment	\$ 362,833
	\$2,881,094
Fundraising Operating Budget	\$2,516,763
Administrative Operating Budget	\$1,493,615
	\$4,010,378
Total MUW Operating Budget	\$6,891,472



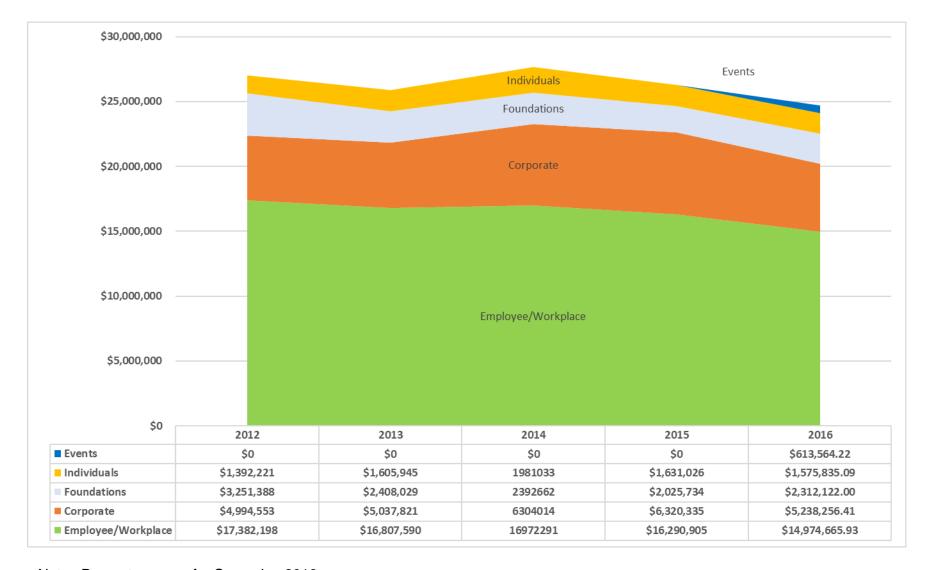
## 5 Year Campaign Designation Trend







## **Campaign Funding by Donor Type**



Note: Percentages are for Campaign 2016



## **Transformational Opportunities**

### Race to \$1 Billion!

100th Anniversary Goal of \$36M



#### \$27 Million

To support our annual campaign investment in effective organizations and initiatives



#### \$2 Million

To invest in the technology and capabilities to connect the network, track outcomes, and grow the base of support needed to sustain the work over time



#### \$7 Million

To grow an endowment that can support the work during low campaigns and times of transition





And...



## **Investing In What Works**

The majority of dollars raised in our 100<sup>th</sup> year will be invested in organizations and initiatives that have been proven to create positive outcomes for children, individuals, and families. In particular, these dollars will:

- ⇒ Provide needed increased funding for our aligned agencies as we tackle bigger issues together; in 2016 we had over \$7 million of unfunded needs for effective programming.
- ⇒ Accelerate multi-generational, integrated supports for children and the adults around them.
- → Increase awareness of our 2-1-1 network and the 800+ services available for individuals and families.
- ⇒ Expand valuable undesignated support for our work across Early Childhood Education, Financial Independence, Health and Basic Needs to reach more individuals, children and families.



## **Creating A More Sustainable MUW**

Dollars raised in our 100<sup>th</sup> year will help us grow the base of support we have to sustain the work today and well into the future by helping us:

- ⇒ Grow our Tocqueville and Allen Society members to over 500 members strong and 40% of total giving by 2022; currently we have ~300 members providing 25% of total giving.
- ⇒ Inspire and engage our current donors by creating incentives for them to increase their giving level over time.
- ⇒ Help us reach \$7 million in new contributions and pledges to Metro United Way's Endowment, which will bring it to a total of \$10 million.
- ⇒ Invest in Metro United Way's efforts to upgrade our technology to better engage donors outside of the traditional workplace, as well as track impact across our investments in the community.



## **Making History**

### Make History With Us As We Develop A Fully Connected Community Collaborative that:

- Provides the human capital and technology needed to link individual information across the health, human services, and education spaces and provide a referral and tracking system to improve individual outcomes.
- ⇒ Would be a model for the rest of the country on how to overcome perceived barriers to data sharing and create "one door" through which individuals and families can access all the services and supports available to them.



