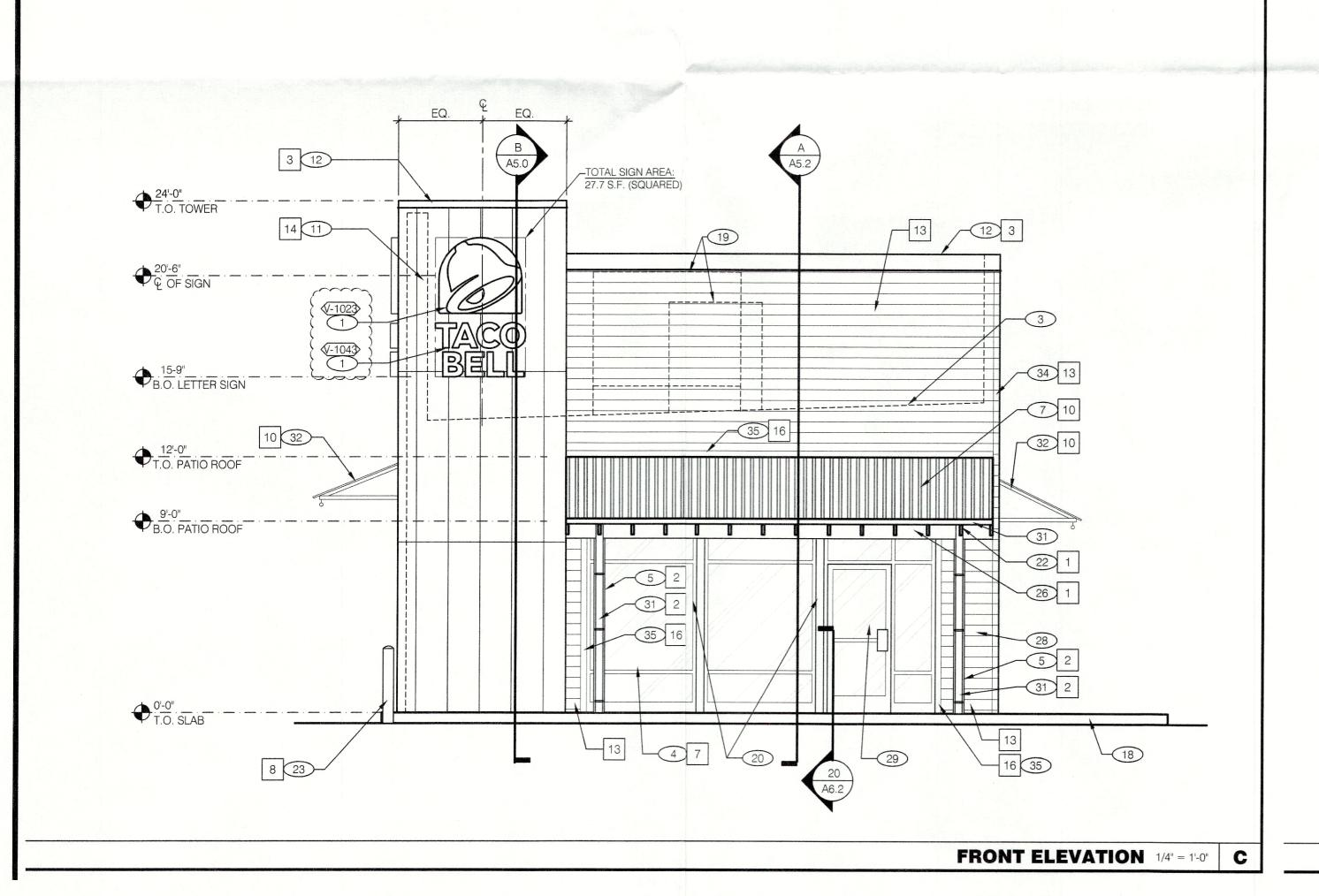


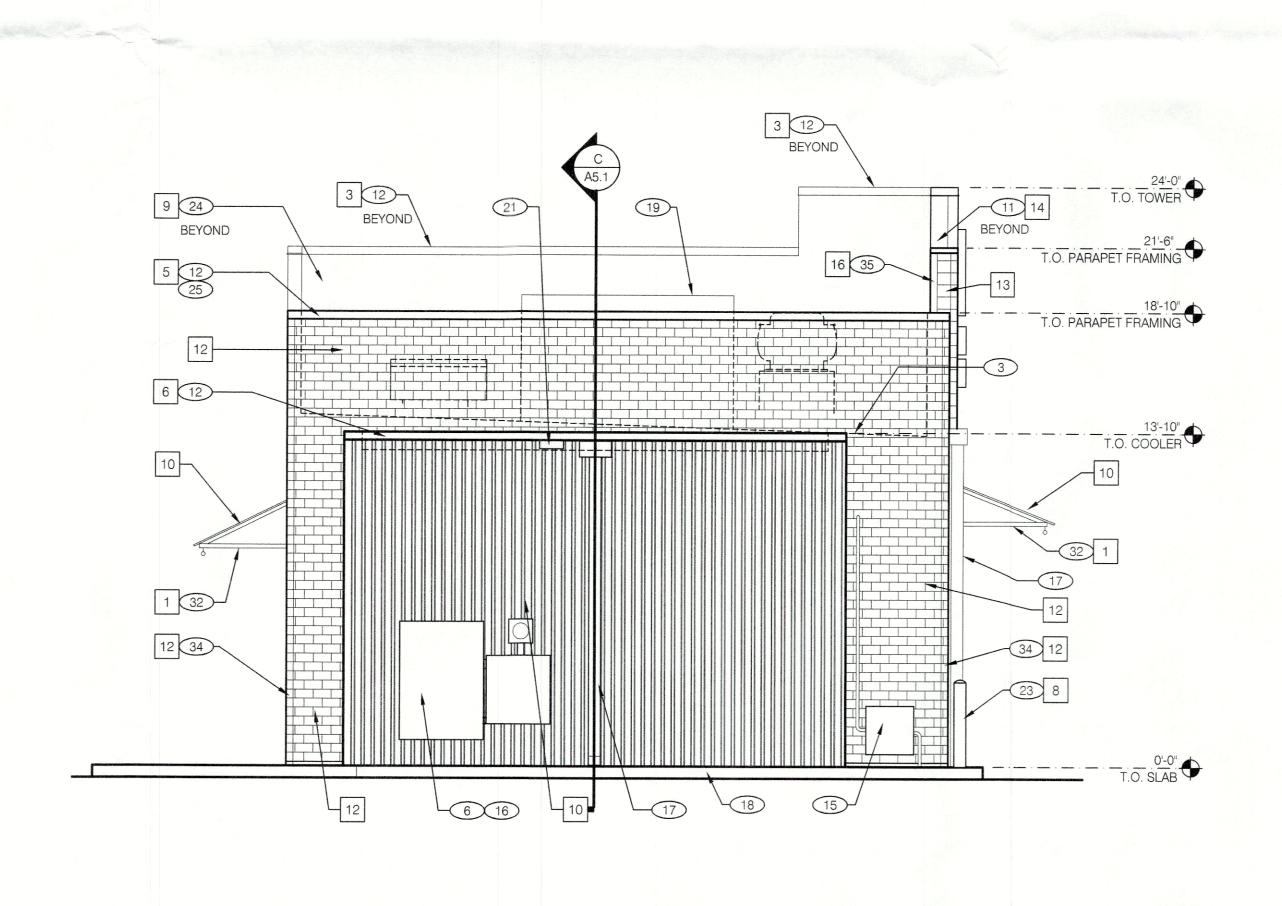
PENNERGE DOCUMENTS ARE PROVIDED AS A CONSTRUCTION DOCUMENTS ARE PROVIDED AS A CONSTRUCTION DOCUMENTS BUILDING TYPE. THESE DRAWING MUST BE NEW END ADAPTED BY A LICENSED ARCHITECT AND OR ENGINE MACHITECT AND CHANGE FOR SHE-SPECIFIC PROJECTS.

MODIFICATIONS THAT CHANGE FROM THE MACHITECTURAL PARTNER (RAPSPRIGHT OF CONSTRUCTION).



LEFT SIDE ELEVATION 1/4"=1'-0" A





REVISION 'B'	DEC1
A REVISION 'C'	MAR1
REVISION 'E'	DEC1
A REVISION	MAR1
	_
	2016931293

CONTRACT DATE: XX.XX.XX

BUILDING TYPE: EXPLORER MED40

PLAN VERSION: MARCH 2018

BRAND DESIGNER: XXXXX

SITE NUMBER: XXX-XXX

STORE NUMBER: XXXXX

TACO BELL

123 MAIN STREET
ANYTOWN, USA 98765

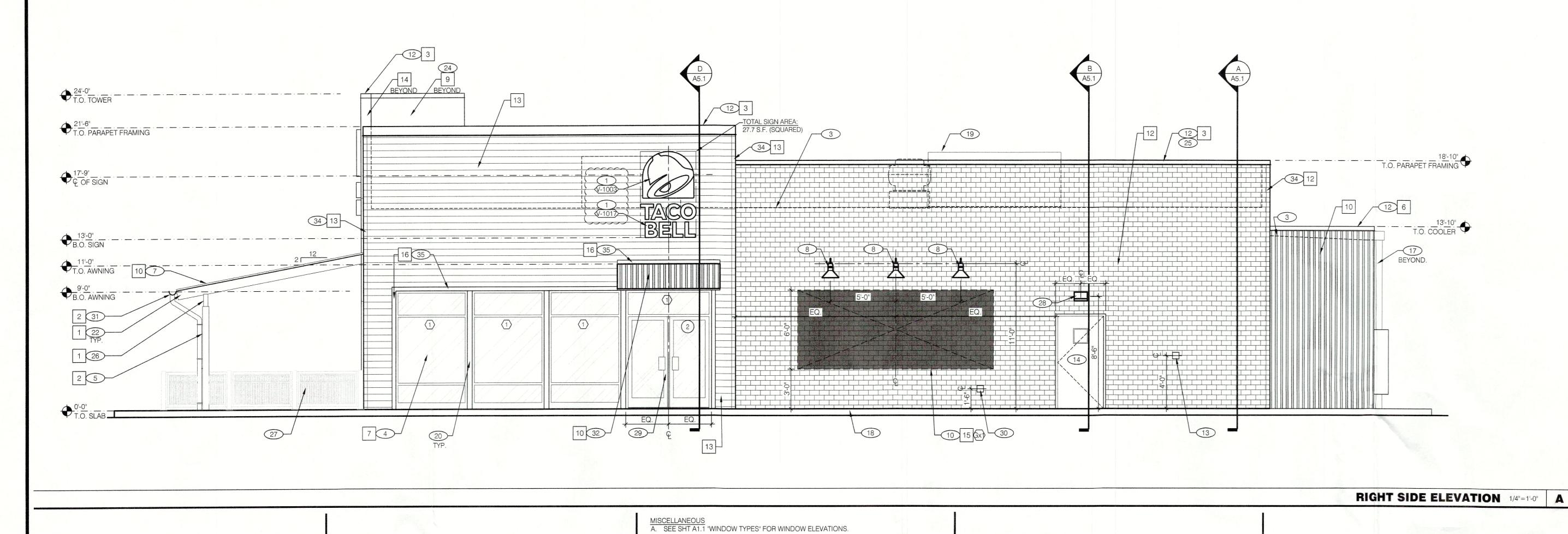


EXTERIOR ELEVATIONS

**A4.1** 

PLANNING & DESIGN SERVICES

REAR ELEVATION 1/4" = 1'-0" B



B. SEALANT AT ALL WINDOW AND DOOR FRAMES AT HEAD AND JAMB. DO NOT SEAL SILL @

"CRITICAL" DIMENSIONS:

A. REQUIRED CLEAR OPENING WIDTH TO ENSURE COORDINATION WITH STANDARD

PERMIT APPLICATION. THE GENERAL CONTRACTOR SHALL BE RESPONSIBLE FOR COORDINATING THE INSTALLATION OF ALL EXTERIOR SIGNS AND INSTALLATION OF REQUIRED BLOCKING AND ELECTRICAL CONNECTIONS FOR FINAL APPROVED SIGNS.

NOTE: NO EXTERIOR SIGNS ARE WITHIN THE SCOPE OF WORK COVERED BY THE BUILDING

**GENERAL NOTES** 

C. APPLY NEOPRENE GASKET (CONT.) BETWEEN BUILDING & CANOPY.

SIGNAGE/ BUILDING ELEMENTS DIMENSIONS.

SHERWIN WILLIAMS: BRAD HARRINGTON, 216-228-54988 (PHONE), BRAD.E.HARRINGTON@SHERWIN.COM (EMAIL)

NICHIHA: CHRIS TATE, 404-538-1261 (PHONE), ctate@nichiha.com (EMAIL)

NICHIHA: CHRIS TATE, 404-538-1261 (PHONE), ctate@nichiha.com (EMAIL)

WESTERN METAL DECK: RUSTY FAILS - RUSTY@METALDECK.COM - WWW.METALDECK.COM

EXTERIOR FINISH SCHEDULE

<u>DURO-LAST:</u> LEE COBB, 800-434-3876 (PHONE)

NOT USED N.T.S. G

ALTERNATE MFR. ALTERNATE COLOR | CONTACT INFORMATION

DUROLAST 25 | MEDIUM BRONZE (FACTORY FINISH) | SHERWIN WILLIAMS | SW 7069 "IRON ORE" | DURO-LAST: LEE COBB, 800-434-3876 (PHONE)

NOT USED N.T.S.

SYMBOL

CANOPY RAFTER/ BEAM PAINT

CANOPY COLUMN PAINT

PARAPET CAP (TOWER)

PARAPET CAP (FRONT)

PARAPET CAP (SIDES)

PARAPET CAP (COOLER)

STOREFRONT WINDOWS

PARAPET BACK ROOFING

FIBER CEMENT PANELS

FIBER CEMENT PANELS

METAL PANELS

WALL MURAL

FIBER CEMENT BRICK PANELS

FIBER CEMENT BOARD TRIM

AWNING, PATIO ROOF, COOLER WALL

PIPE BOLLARDS

MANUFACTURER

SHERWIN WILLIAMS

SHERWIN WILLIAMS

DURALAST

TBD

STREET SMART

DUROLAST

BERRIDGE

WESTERN STATES

METAL ROOFING

THIS STUFF WORKS

JAMES HARDIE

NICHIHA - VINTAGEWOOD | CEDAR

NICHIHA - ROUGH SAWN | "SMOKE"

NICHIHA - VINTAGEBRICK WHITE WASH

COLOR

SW3022 "WOODSCAPES BLACK ALDER"

S-DECK PREWEATHERED GALVALUME

18" A606-4 RUSTWALL PANELS

HARDIETRIM - 5/4" X 3 1/2" SMOOTH

TSW8 ACRYLI-MASTER GRAFFITI RESISTANT COATING

SHERWIN WILLIAMS SW6832 "IMPULSE PURPLE" EGGSHELL (P-4)

YELLOW - 1/4" THICK PLASTIC COVER (US.POSTMAN.COM) OR EQUAL

THE COLOR SHALL BE FACTORY COLORED "TAN." EQUAL ALTERNATE ALLOWED.

SW 7062 ROCK BOTTOM

DUROLAST 25 REGAL WHITE (FACTORY FINISH)

DUROLAST 25 GALVALUME PLUS (FACTORY FINISH)

CLEAR ANODIZED

CONSULTANT'S SEAL

	REVISION 'B'	DE
	A REVISION 'C'	M
	REVISION 'E'	DE
В	A REVISION	MA
LEC		
X		

CONTRACT DATE: BUILDING TYPE: EXPLORER MED40 PLAN VERSION: MARCH 2018 BRAND DESIGNER: XXXXX SITE NUMBER: XXX-XXX STORE NUMBER: XXXXX

> TACO BELL 123 MAIN STREET ANYTOWN, USA 98765



**EXTERIOR ELEVATIONS** 

NOTE: SIGNAGE UNDER SEP				N.T.S.			
(#)	QTY	ITEM DESCRIPTION	REMARKS	(V-XXX)	QTY	ITEM DESCRIPTION	ELEC
Gx1	1	EXTERIOR MURAL - TBD		V-1003	3	TB 3'-6" x 3'-10" LOGO BELL - FACE LIT	X
Gx2	1	EXTERIOR MURAL - TBD		V-1017	3	TB 14" CHANNEL LETTER WHITE	X
		ARTWORK SC	HEDULE N.T.S. E			SIGN SCHEDULE	N.T.S.
1	S5.0 FC	NG SIGN, BY VENDOR. SEE STRUCTURAL DR MORE INFORMATION. SEE ELECTRICAL REMENTS.	_ PLANS FOR POWER	PAIN		DLLECTOR, AND YERTICAL DOWNSPOUT 6" MIN. TCH ADJACENT WALL. DURB.	

19 RTU BEYOND. PAINT TO MATCH MAIN BUILDING COLOR.

24 DUROLAST SINGLE MEMBRANE ROOFING OR EQUAL.

26 WOOD HEADER BEAM. SEE STRUCTURAL DWGS.

29 STOREFRONT DOOR, REFER TO DOOR SCHEDULE.

31 GUTTER AND DOWNSPOUT. PAINT TO MATCH COLUMN

34 PRE-FAB CORNER TO MATCH FIBER CEMENT PANEL.

30 HOSE BIBB LOCATION. REFERTO PLUMBING AND DETAIL 8/A6.2

27 PATIO RAILING. SEE SHEET A20.

28 WALL PACK LIGHT FIXTURE.

32 METAL AWNING - BY OTHERS

33 4" Ø BOLLARDS AT ALL DOWN\$POUTS.

22 WOOD RAFTERS, SEE STRUCTURAL DWGS.

21 OVERFLOW SCUPPER

23 BOLLARD

20 BREAK METAL COVER OVER WOOD STUDS TO MATCH STOREFRONT. SEE 3/A6.1

25 IF THE DURO LAST PARAPET CAP TRIM IS USED IT SHALL NOT BE PAINTED.

35 3 1/2" FIBER CEMENT BOARD TRIM - PAINT TO MATCH ADJACENT FIBER CEMENT BOARD PANEL.

**KEY NOTES** 

r	ARTWORK SCHEDULE
	BUILDING SIGN, BY VENDOR. SEE STRUCTURAL BLOCKING ELEVAT     S5.0 FOR MORE INFORMATION. SEE ELECTRICAL PLANS FOR POWE

2 DRIVE THRU WINDOW. SEE SHEET A1.0 AND A1.1.

3 DASHED LINE INDICATES ROOF BEYOND.

4 STOREFRONT, TYPICAL. 5 TUBE STEEL POST. SEE STRUCTURAL DWGS.

6 SWITCH GEAR. PAINT TO MATCH WALL. 7 CORRUGATED METAL ROOF.

8 GOOSENECK LAMP. 9 ASSUME D/T LANE SURFACE IS 6" BELOW THE FINISH FLOOR. REFER TO GRADING & SITE PLAN.

10 OPTIONAL - DASHED BOX INDICATES AREA OF PAINTED 15'W x 6'H WALL MURAL. 11) TOWER WITH METAL PANEL FINISH.

12 PARAPET COPING. IF DURO-LAST EDGE TRIM IS USED. USE THE DURO-LAST PRE-FINISHED EDGE TRIM. SEE DETAIL 2/A6.0.

13 CO2 FILLER VALVE & COVER. SEE DETAIL 5/A6.2 SIM. PAINT DOOR TO MATCH BRICK PANELS - SHERWIN WILLIAMS, SW 6098 PACER WHITE.

16 WALL SHALL BE FINISHED PRIOR TO INSTALLATION OF SWITCHGEAR.

15 GAS SERVICE.

RECEIVED JUL 2 6 2021 PLANNING & DESIGN SERVICES

D