1426 CHEROKEE GARAGE APPLICATION

Matt Carrico/Ellyn Schill

Our Garage



Garage Door Rules

Openings	Doors	 Single-car openings Surface-area of door broken up by articulated panels or stiles and rails to reduce scale 	 Double- and triple- doors Flush garage doors (they accentuate the large size of the openings) 	
	Windows	 Use window openings to break up wall surface Security grills installed on the inside face of the window 		


LOUISVILLE LANDMARKS COMMISSION DESIGN GUIDELINES, GARAGES, PAGE 1


https://louisvilleky.gov/government/planning-design/standard-design-guidelines

Neighborhood garages for visualization






















1434 Cherokee RD-Approved at staff level



